at the beginning of Year 5, 1st or 2nd lesson at the new school

Things for school

A)

☞ Unscramble the words and write them down. (Bringe die Buchstaben der Wörter wieder in die richtige Reihenfolge und schreibe sie auf.)

☞ Copy the letters from the numbered cells into the cells of the solution beneath. (Schreib die Buchstaben aus den nummerierten Kästchen in die Zeile mit dem Lösungswort).

NEP [ ][ ][ ] 2

GEUL CTKIS [ ][ ][ ][ ] 3 [ ][ ][ ][ ][ ]

LPNEIC EHPANERRS [ ][ ][ ][ ][ ][ ] 17 [ ][ ][ ][ ][ ][ ][ ][ ][ ] 11

RULRE [ ][ ][ ][ ][ ] 10

RERBUB [ ][ ][ ][ ][ ][ ]

SIEXECRE BOKO [ ][ ][ ][ ][ ][ ][ ][ ] 13 [ ][ ][ ][ ] 5 16

LIPCEN CAES [ ][ ][ ][ ][ ][ ] [ ][ ][ ][ ] 12

OOHSCL ABG [ ][ ][ ][ ][ ][ ] 14 8 [ ][ ][ ]

BOIR [ ][ ][ ][ ] 9

KOWORKBO [ ][ ][ ][ ][ ][ ][ ][ ] 1 15

TOTKBXOE [ ][ ][ ][ ][ ][ ][ ][ ] 7

LETF IPT [ ][ ][ ][ ] 6 [ ][ ][ ]

PLECNI [ ][ ][ ][ ][ ][ ] 4



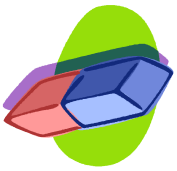





Solution:

[ ][ ][ ][ ][ ][ ][ ] 1 2 3 4 5 6 [ ][ ] 7 8 [ ][ ][ ] 9 10 11 [ ][ ][ ][ ][ ][ ] 12 13 14 15 16 17

B)

Now write 5 sentences about the things for school. Use **I have got** … in my pencil case. **My … is** blue / green. In my school bag **there are** two … / **there is** a …

_____

_____

_____

_____

_____

_____

The scrambled words were created with the puzzlemaker under:
http://www.discoveryeducation.com/free-puzzlemaker/index.cfm?campaign=flyout_teachers_puzzle
Pictures are taken from Microsoft Clipart.